CS 536 Announcements for Monday, February 5, 2024

Programming Assignment 1

• symbol table files due Thursday, Feb. 8 by 11:59 pm

Homework 0

- available in schedule
- practice with DFAs, regular expressions

Homework 1

- available tomorrow
- practice with NFA→DFA translation, JLex

Last Time

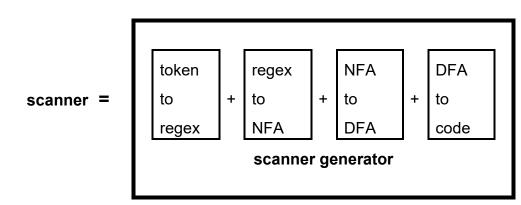
- non-deterministic FSMs
- equivalence of NFAs and DFAs
- regular languages
- regular expressions

Today

- regular expressions \rightarrow DFAs
- language recognition \rightarrow tokenizers
- scanner generators
- JLex

Next Time

• CFGs



Recall

From regular expressions to NFAs

Overview of the process

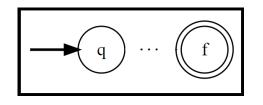
- Conversion of literals and epsilon
- Conversion of operators

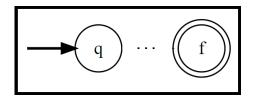
Regex to NFA rules

Rules for operands

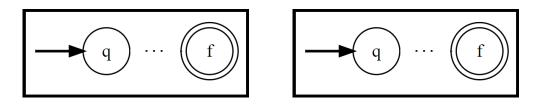
Suppose A is a regex with NFA:

Rules for alternation A|B

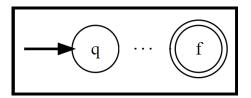




Rules for catenation A.B



Rules for iteration A*



Tree representation of a regex

Consider regex: (letter | '_') (letter | '_' | digit)*

We now can do:

We can add one more step: optimize DFA

Theorem: For every DFA *M*, there exists a unique equivalent smallest DFA *M** that recognizes the same language as *M*.

To optimize:

- remove unreachable states
- remove dead states
- merge equivalent states

But what's so great about DFAs?

Recall: state-transition function (δ) can be expressed as a table

→ very efficient array representation

```
    efficient algorithm for running (any) DFA
    s = start state
    while (more input) {
        c = read next char
        s = table[s][c]
    }
    if s is final, accept
    else reject
```

What else do we need?

FSMs – only check for language membership of a string

scanner needs to

- recognize a stream of many different tokens using the longest match
- know what was matched

Table-driven DFA → tokenizer

Idea: augment states with actions that will be executed when state is reached Consider: (letter)(letter | digit)*

Problem:

Problem:

Scanner Generator Example

Language description:

consider a language consisting of two statements

- assignment statements: ID = expr
- increment statements: ID += expr

where expr is of the form:

- ID + ID
- ID ^ ID
- ID < ID
- ID <= ID

and ID are identifiers following C/C++ rules (can contain only letters, digits, and underscores; can't start with a digit) Tokens:

Token	Regular expression
ASSIGN	
INCR	
PLUS	
EXP	
LESSTHAN	
LEQ	
ID	

Combined DFA

State-transition table

	=	+	^	<	_	letter	digit	EOF	none of these
S₀	ret ASSIGN	A	ret EXP	В	С	С		ret EOF	
Α	ret INC	put 1 back, ret PLUS							
в	ret LEQ	put 1 back, ret LESSTHAN							
с	put 1 back, ret ID				С	С	С	put 1 back, ret ID	

do {
 read char
 perform action / update state
 if (action was to return a token)
 start again in start state
} while not(EOF or stuck)

Lexical analyzer generators (aka scanner generators)

Formally define transformation from regex to scanner

Tools written to synthesize a lexer automatically

- Lex : UNIX scanner generator, builds scanner in C
- Flex : faster version of Lex
- JLex : Java version of Lex

JLex

Declarative specification

- you don't tell JLex how to scan / how to match tokens
- you tell JLex what you want scanned (tokens) & what to do when a token is matched

Input: set of regular expressions + associated actions

Output: Java source code for a scanner

Format of JLex specification

3 sections separated by %%

- user code section
- directives
- regular expression rules

Regular expression rules section

Format: <regex>{code} where <regex> is a regular expression for a single token

- can use macros from Directives section surround with curly braces { }
- characters represent themselves (except special characters)
- characters inside " " represent themselves (except \")
- . matches anything

Regular expression operators: | * + ? ()

Character class operators: - ^ \

JLex example

```
// This file contains a complete JLex specification for a very
// small example.
// User Code section: For right now, we will not use it.
88
DIGIT=
             [0-9]
LETTER=
             [a-zA-Z]
WHITESPACE= [\040\t\n]
%state SPECIALINTSTATE
%implements java cup.runtime.Scanner
%function next token
%type java cup.runtime.Symbol
%eofval{
System.out.println("All done");
return null;
%eofval}
%line
88
({LETTER}|" ") ({DIGIT}|{LETTER}|" ")* {
                           System.out.println(yyline+1 + ": ID "
                                      + yytext()); }
"="
               { System.out.println(yyline+1 + ": ASSIGN"); }
"+"
               { System.out.println(yyline+1 + ": PLUS"); }
\Pi \wedge \Pi
               { System.out.println(yyline+1 + ": EXP"); }
"<"
               { System.out.println(yyline+1 + ": LESSTHAN"); }
"+="
               { System.out.println(yyline+1 + ": INCR"); }
"<="
               { System.out.println(yyline+1 + ": LEQ"); }
{WHITESPACE} * { }
               { System.out.println(yyline+1 + ": bad char"); }
Using scanner generated by JLex in a program
// inFile is a FileReader initialized to read from the
```

```
// file to be scanned
// file to be scanned
Yylex scanner = new Yylex(inFile);
try {
    scanner.next_token();
} catch (IOException ex) {
    System.err.println(
        "unexpected IOException thrown by the scanner");
    System.exit(-1);
}
```