Partial Redundancy Analysis

Partial Redundancy Analysis is a boolean-valued data flow analysis that generalizes available expression analysis.

Ordinary available expression analysis tells us if an expression must already have been evaluated (and not killed) along *all* execution paths.

Partial redundancy analysis, originally developed by Morel & Renvoise, determines if an expression has been computed along *some* paths. Moreover, it tells us where to add new computations of the expression to change a partial redundancy into a full redundancy.

This technique *never* adds computations to paths where the computation isn't needed. It strives to avoid having any redundant computation on any path.

In fact, this approach includes movement of a loop invariant expression into a preheader. This loop invariant code movement is just a special case of partial redundancy elimination.

CS 701 Fall 2003[©]

CS 701 Fall 2003[©]

Basic Definition & Notation

For a Basic Block i and a particular expression, e:

Transp_i is true if and only if e's operands aren't assigned to in i.

 $Transp_i \equiv \neg Kill_i$

Comp_i is true if and only if e is computed in block i and is not killed in the block after computation.

 $Comp_i \equiv Gen_i$

AntLoc_i (Anticipated Locally in i) is true if and only if e is computed in i and there are no assignments to e's operands prior to e's computation. If AntLoc_i is true, computation of e in block i will be redundant if e is available on entrance to i.

We'll need some standard data flow analyses we've seen before:

 $AvIn_i = Available In for block i$

- = 0 (false) for b_0
- $= \underset{p \in \text{ Pred(i)}}{\text{AND}} \text{ AvOut}_p$

AvOut_i = Comp_i OR (AvIn_i AND Transp_i) ≡ Gen_i OR (AvIn_i AND ¬ KiII_i) We *anticipate* an expression if it is very busy:

AntOut_i = VeryBusyOut_i

- = 0 (false) if i is an exit block
- = AND AntIn_S $s \in Succ(i)$

 $AntIn_i = VeryBusyIn_i$

= AntLoc_i OR (Transp_i AND AntOut_i)

CS 701 Fall 2003

500

CS 701 Fall 2003®

Partial Availability

Partial availability is similar to available expression analysis except that an expression must be computed (and not killed) along *some* (not necessarily *all*) paths:

PavIn_i

- = 0 (false) for b_0
- = OR PavOut_p
 p ∈ Pred(i)

PavOut_i = Comp_i OR (PavIn_i AND Transp_i)

Where are Computations Added?

The key to partial redundancy elimination is deciding where to add computations of an expression to change partial redundancies into full redundancies (which may then be optimized away).

We'll start with an "enabling term."

Const_i = Antln_i AND

[Pavln_i OR (Transp_i AND ¬ AntLoc_i)]

This term say that we require the expression to be:

- (1) Anticipated at the start of block i (somebody wants the expression) and
- (2a) The expression must be partially available (to perhaps transform into full availability)

or

(2b) The block neither kills nor computes the expression.

Next, we compute PPIn_i and PPOut_i. PP means "possible placement" of a computation at the start (PPIn_i) or end (PPOut_i) of a block.

These values determine whether a computation of the expression would be "useful" at the start or end of a basic block.

PPOut_i

- = 0 (false) for all exit blocks
- = AND PPIn_S $s \in Succ(i)$

We try to move computations "up" (nearer the start block).

It makes sense to compute an expression at the end of a block if it makes sense to compute at the start of all the block's successors.

CS 701 Fall 2003[®] 504 CS 701 Fall 2003[®]

 $\begin{aligned} & \mathsf{PPIn_i} = 0 \text{ (false) for } b_0. \\ & = \mathsf{Const_i} \\ & \mathsf{AND} \text{ (AntLoc_i OR (Transp_i AND PPOut_i))} \\ & \mathsf{AND} \text{ (PPOut_p OR AvOut_p)} \\ & \mathsf{p} \in \mathsf{Pred(i)} \end{aligned}$

To determine if PPIn_i is true, we first check the enabling term. It makes sense to consider a computation of the expression at the start of block i if the expression is anticipated (wanted) and partially available or if the expression is anticipated (wanted) and it is neither computed nor killed in the block.

We then check that the expression is anticipated locally or that it is unchanged within the block and possibly positioned at the end of the block.

Finally, we check that all the block's predecessors either have the expression available at their ends or are willing to position a computation at their end.

Note also, the bi-directional nature of this equation.

Inserting New Computations

After PPIn_i and PPOut_i are computed, we decide where computations will be inserted:

Insert_i = PPOut_i AND (\neg AvOut_i) AND (\neg PPIn_i OR \neg Transp_i)

This rule states that we really will compute the expression at the end of block i if this is a possible placement point and the expression is not already computed and available and moving the computation still earlier doesn't work because the start of the block isn't a possible placement point or because the block kills the expression.

Removing Existing Computations

We've added computations of the expression to change partial redundancies into full redundancies. Once this is done, expressions that are fully redundant can be removed.

But where?

 $Remove_i = AntLoc_i$ and $PPIn_i$

This rule states that we remove computation of the expression in blocks where it is computed locally and might be moved to the block's beginning.

CS 701 Fall 2003

508

CS 701 Fall 2003

Partial Redundancy Subsumes Available Expression Analysis

Using partial redundancy analysis, we can find (and remove) ordinary fully redundant available expressions.

Consider a block, b, in which:

(1) The expression is computed (anticipated) locally

and

(2) The expression is available on entrance

Point (1) tells us that AntLoc_b is true

```
Moreover, recall that

PPIn_b = Const_b \ AND

(AntLoc_b \ OR ...)

AND \ (AvOut_p \ OR ...)

p \in Pred(i)
```

 $Const_b = AntIn_b AND [PavIn_b OR ...]$

We know $AntLoc_b$ is true \Rightarrow $AntIn_b$ = true.

Moreover, $AvIn_b = true \Rightarrow PavIn_b = true$.

Thus $Const_h = true$.

If $AvIn_b$ is true, $AvOut_p$ is true for all $p \in Pred(b)$.

Thus $PPIn_b$ AND $AntLoc_b = true = Remove_b$

Are any computations added earlier (to any of b's ancestors)?

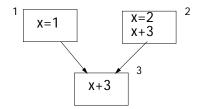
No:

Insert_i = PPOut_i AND (\neg AvOut_i) AND (\neg PPIn_i OR \neg Transp_i)

But for any ancestor, i, between the computation of the expression and b, AvOut_i is true, so Insert_i must be false.

CS 701 Fall 2003[®] 51

Examples of Partial Redundancy Elimination



At block 3, x+3 is partially, but not fully, redundant.

 $PPIn_3 = Const_3 AND$ (AntLoc₃ OR ...)

AND $(PPOut_p \ OR \ AvOut_p)$ $p \in Pred(3)$

 $Const_3 = AntIn_3 AND [PavIn_3 OR ...]$ Now AntIn₃ = true and $PavIn_3 = true$.

 $Const_3 = true AND true = true$

CS 701 Fall 2003[©] 51:

 $PPout_1 = PPIn_3$

Default initialization of PPIn and PPOut terms is true, since we AND terms together.

AntLoc $_3$ = true.

 $PPIn_3 = true AND true$

AND $(PPOut_p \ OR \ AvOut_p) = p \in Pred(3)$

PPOut₁ AND AvOut₂ = true AND true

 $= PPIn_3 = PPOut_1.$

Insert₁ = PPOut₁ AND (\neg AvOut₁) AND (\neg PPIn₁ OR \neg Transp₁) =

PPOut₁ AND (¬ AvOut₁)

AND $(\neg Transp_1) = true$,

so x+3 is inserted at the end of block 3.

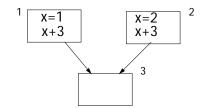
Remove₃ = AntLoc₃ and PPIn₃ = true AND true = true, so x+3 is removed from block 3.

Is x+3 inserted at the end of block 2? (It shouldn't be).

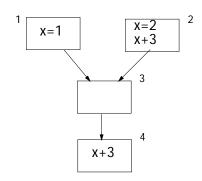
Insert₂ = PPOut₂ AND (\neg AvOut₂) AND (\neg PPIn₂ OR \neg Transp₂) =

PPOut₂ AND false AND $(\neg PPIn_2 OR \neg Transp_2) = false.$

We now have



Computations May Move Up Several Blocks



Again, at block 4, x+3 is partially, but not fully, redundant.

PPIn₄ = Const₄ AND (AntLoc₄ OR ...)

 $\begin{array}{ll} \mathsf{AND} & (\mathsf{PPOut}_p \ \mathsf{OR} \ \mathsf{AvOut}_p) \\ \mathsf{p} \in \mathsf{Pred}(4) \end{array}$

CS 701 Fall 2003®

516

 $Const_4 = AntIn_4 AND [PavIn_4 OR ...]$ Now AntIn₄ = true and $PavIn_4 = true$.

Const₄ = true AND true = true

 $PPout_3 = PPIn_4$.

 $AntLoc_4 = true.$

 $PPIn_4$ = true AND true

 $\begin{array}{ll} \mathsf{AND} & (\mathsf{PPOut}_p \; \; \mathsf{OR} \; \mathsf{AvOut}_p) & = \\ \mathsf{p} \in \; \mathsf{Pred}(4) & \end{array}$

 $PPOut_3 = true.$

PPIn₃ = Const₃ AND ((Transp₃ AND PPOut₃) OR ...)

AND $(PPOut_p \ OR \ AvOut_p)$ $p \in Pred(3)$

 $Const_3 = Antln_3 AND [Pavln_3 OR ...]$ Antln_3 = true and $Pavln_3 = true$.

CS 701 Fall 2003[©] 5

 $Const_3 = true AND true = true$

 $PPOut_1 = PPIn_3$

 $Transp_3 = true.$

PPIn₃ = true AND (true AND true)

 $\begin{array}{ll} \mathsf{AND} & (\mathsf{PPOut}_p \ \mathsf{OR} \ \mathsf{AvOut}_p) & = \\ \mathsf{p} \in \mathsf{Pred}(3) & \end{array}$

 $PPOut_1 AND AvOut_2$ = true AND true = $PPIn_3 = PPOut_1$.

Where Do We Insert Computations?

Insert₃ = PPOut₃ AND (¬ AvOut₃)

true AND (true) AND (false OR false) = false

so x+3 is *not* inserted at the end of block 3.

AND (\neg PPIn₃ OR \neg Transp₃) =

Insert₂ = PPOut₂ AND (\neg AvOut₂) AND (\neg PPIn₂ OR \neg Transp₂) =

PPOut₂ AND (false)

AND (\neg PPIn₂ OR \neg Transp₂)=false, so x+3 is *not* inserted at the end of block 2.

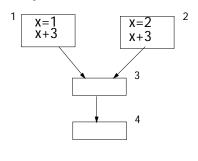
Insert₁ = PPOut₁ AND (\neg AvOut₁) AND (\neg PPIn₁ OR \neg Transp₁) = true AND (true) AND (\neg PPIn₁ OR true) = true

so x+3 *is* inserted at the end of block 3.

 $Remove_4 = AntLoc_4$ and $PPIn_4$

= true AND true = true, so x+3 is removed from block 4.

We finally have



S 701 Fall 2003[©]

CS 701 Fall 2003[©]

Looking at the rules for insertion of an expression:

 $Insert_b = PPOut_b AND ...$

 $PPOut_b = PPIn_c AND ...$

 $PPIn_{C} = Const_{C} AND ...$

 $Const_{c} = AntIn_{c} AND ...$

But if the expression isn't computed and used on the path through c, then $AntIn_c$ = False, forcing Insert_b = false, a contradiction.

Code Movement is Never Speculative

Partial redundancy analysis has the attractive property that it never adds a computation to an execution path that doesn't use the computation.

That is, we never *speculatively* add computations.

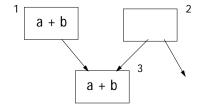
How do we know this is so?

Assume we are about to insert a computation of an expression at the end of block b, but there is a path from b that doesn't later compute and use the expression.

Say the path goes from b to c (a successor of b), and then eventually to an end node.

Can Computations Always be Moved Up?

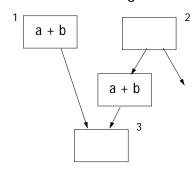
Sometimes an attempt to move a computation earlier in the CFG can be *blocked*. Consider



We'd like to move a+b into block 2, but this may be impossible if a+b isn't anticipated on all paths out of block 2.

The solution to this difficulty is no notice that we really want a+b computed on the *edge* from 2 to 3.

If we add an *artificial* block between blocks 2 and 3, movement of a+b out of block 3 is no longer blocked:



CS 701 Fall 2003[©]

Loop Invariant Code Motion

Partial redundancy elimination subsumes loop invariant code motion.

Why?

The iteration of the loop makes the invariant expression partially redundant on a path from the expression to itself.

If we're guaranteed the loop will iterate at least once (do-while or repeat-until loops), then evaluation of the expression can be anticipated in the loop's preheader.

CS 701 Fall 2003[©] 525

```
Consider

a = val

do

...
a+b
...
while (...)

Preheader

Body

Control

Control
```

```
PPIn_B = Const_B AND
  (AntLoc<sub>B</sub> OR ... ) AND
  (PPOut AND AvOut C)
Const_{B} = AntIn_{B} AND [PavIn_{B} OR ...]
AntIn_B = true, PavIn_B = true \Rightarrow
Const_R = true
PPout_{p} = PPIn_{R}, AntLoc_{R} = true,
AvOut_C = true \Rightarrow PPIn_B = true.
Insert_p = PPOut_p AND (\neg AvOut_p)
    AND (\neg PPIn<sub>P</sub> OR \neg Transp<sub>P</sub>) =
  true AND (true) AND
   (\neg PPIn_P OR true) = true,
so we may insert a+b at the end of
the preheader.
Remove_B = AntLoc_B and PPIn_B =
true AND true, so we may remove
a+b from the loop body.
```

524

What About While & For Loops?

The problem here is that the loop may iterate zero times, so the loop invariant isn't really very busy (anticipated) in the preheader.

We can, however, change a while (or for) into a do while:

After we know the loop will iterate once, we can evaluate the loop invariant.

Code Placement in Partial Redundancy Elimination

While partial redundancy elimination correctly places code to avoid unnecessary reevaluation of expressions along execution paths, its choice of code placement can sometimes be disappointing.

It always moves an expression back as far as possible, as long as computations aren't added to unwanted execution paths. This may unnecessarily lengthen live ranges, making register allocation more difficult.

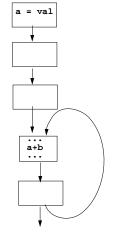
CS 701 Fall 2003

528

CS 701 Fall 2003®

529

For example, in



where will we insert a+b?

Insert_P = PPOut_P AND (¬ AvOut_P)

AND (¬ PPIn_P OR ¬ Transp_P)

The last term will be true at the top block, but not elsewhere.

In "Lazy Code Motion" (PLDI 1992), Knoop, Ruething and Steffan show how to eliminate partial redundancies while minimizing register pressure.

Their technique seeks to evaluate an expression as "late as possible" while still maintaining computational optimality (no redundant or unnecessary evaluations on *any* execution paths).

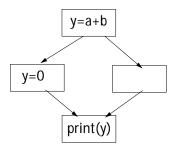
Their technique places loop invariants in the loop preheader rather than in an earlier predecessor block as Morel & Renvoise do.

Partial Dead Code Elimination

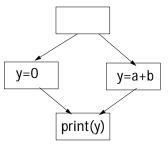
Partial Redundancy Elimination aims to never reevaluate an expression on any path, and never to add an expression on any path where it isn't needed.

These ideas suggest an interesting related optimization—eliminating expressions that are partially dead.

Consider



On the left execution path, a+b is dead, and hence useless. We'd prefer to compute a+b only on paths where it is used, obtaining



This optimization is investigated in "Partial Dead Code Elimination" (PLDI 1994), Knoop, Ruething and Steffan.

This optimization "sinks" computations onto paths where they are needed.

CS 701 Fall 2003[©]

CS 701 Fall 2003[©]

532

533